# **Cafcass Demand & Performance Report**

February 2019 Summary



# Summary

#### **Public Law**

- Cafcass has received a total of 11,414 Public Law Care applications year to date 2018/19 (Apr 2018 to Jan 2019), this is a
  decrease of 3.2% (375 applications) compared to the same period last year and a decrease of 6% (735 applications) compared to
  same period in 2016/17.
- On average Cafcass received **1,154** new Care applications per month over the past 12 months (Feb 2018 Jan 2019).
- Year to date, the demand for non-care public law decreased by 0.6% (26 cases). When compared to the same period in 2016/17, it is an increase of 10.7% (414 cases).
- Care and supervision (s31) application duration has increased to **33** weeks in Q3 18/19, duration in the previous 3 quarters has been 32 weeks.
- 44.5% of Care and Supervision applications are complete within 26 weeks in Q3 18/19; this is a decrease from 49.2% in the previous quarter.
- As at the end of January 2019 the stock of open Care cases decreased by 1.7% (172 cases) compared to January 2018.

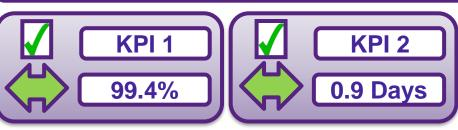
#### **Private Law**

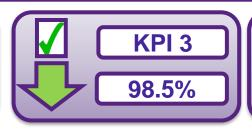
- Cafcass has received a total of **36,407** Private Law cases year to date 2018/19 (Apr-2018 to Jan 2019), this is an increase of **3.4%** (1,200 cases) on the same period last year and an increase of **9%** (3,015 cases) compared to same period in 2016/17.
- On average Cafcass received 3,586 new Private Law cases per month in the past 12 months (Feb 2018 Jan 2019);
- As at the end of January 2019 the stock of open Private Law cases increased by **7.4%** (1,489 cases) compared January 2018.
- Cafcass' involvement in Private Law took an average of **19 weeks** (Q3 2018/19), this is in-line with the previous 3 quarters.


#### Other

- KPI performance remains strong with all measures in Green year to date (Apr-2018 to Jan-2019). Full KPI data can be viewed in Appendix 1.
- The average active caseloads of our social work staff have increased slightly to **21.4 cases** (February 2019) from 20.8 (August 2018). Further detail on caseloads can be found in Appendix 5.
- As at January 2019 there was a full time equivalent (FTE) of 1375.7 employed Social Work staff, this is **3.5**% more than in March 2018.
- At the end of Q2 2018-19, the MoJ forecasted for year end reduction of **1.8%** for <u>public law</u> and an increase of **5.4%** for <u>private law</u> for 2018-19.

# **Key Performance Indicators (KPI) – 2018/19 (YTD)**







Key Performance Indicator (KPI)	Target
1: Public care cases allocated to Children's Guardian at month end	97%
2: Average working days to allocate Children's Guardian to care case	<3 working days
3: Private law cases allocated to Family Court Adviser at month end	97%
4: Private law section 7 reports filed by agreed date	97%

Additional KPI performance information can be viewed in the attached **Appendix 1.** 

February 2019 Performance Report

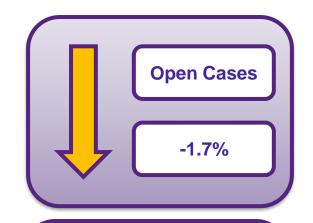
Year to date 2018/19 all KPIs have exceeded target (April 2018 - January 2019).

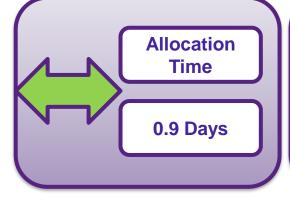
Children and Family Court Advisory and Support Service

- The average number of weeks to file Section 7 reports has slightly increased from 10.0 weeks in 2017/18 (Apr-Jan) to 10.4 weeks in 2018-19. Section 7 report demand has increased in 2018/19 by 8.7% (1,406 reports) compared to same period in the last financial year.
- KPI 2 performance is 0.9 working days to allocate a Children's Guardian, a decrease from 1.0 days for the same period in 2017/18.
- Definition of the national Key Performance Measures (KPMs) monitored by the Family Justice Board are provided below for information.


Key Performance Measure (KPM)	Ambition for 2018/19	
KPM1 – Average (mean) duration of section 31 care or supervision cases (From date of application to first full order i.e. not interim order)	26 weeks (averaged over the year)	
KPM2 – Proportion of section 31 care or supervision cases completing within 26 weeks.	65-75%	
KPM3 – Average (mean) number of hearings per section 31 care or supervision case	Average of 5 (or fewer) hearings be held per new section 31 care or supervision case	
KPM4 – Timeliness of progression of section 8 cases in court		
a) Proportion of section 8 cases where the FHDRA or urgent first hearing takes place within six weeks.	70% - 80% of FHDRA hearings take place within 6 weeks of the application	
b) Average time from application to final order for section 8 cases	Continuous improvement	
5: Take-up and initial effectiveness of publicly-funded family mediation:		
5a: Number of couples attending a MIAM where one or both parties are publicly-funded	6,000 couples a quarter attending a MIAM	
5b: Number of publicly-funded family mediations reaching full/partial agreement on the issues in dispute	2,400 publicly funded mediation agreements a quarter reaching full/partial agreement on the issues in disagreement	
5c: Proportion of MIAMs converted to Mediations Starts.	No specific level of ambition set	

# Public Law (Care) 2018/19 YTD







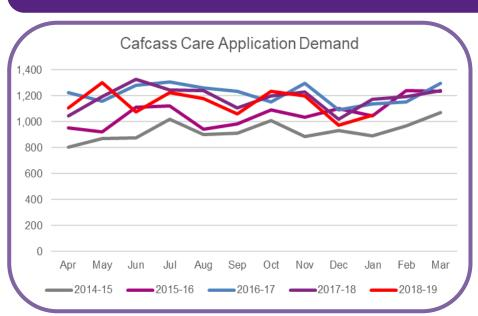


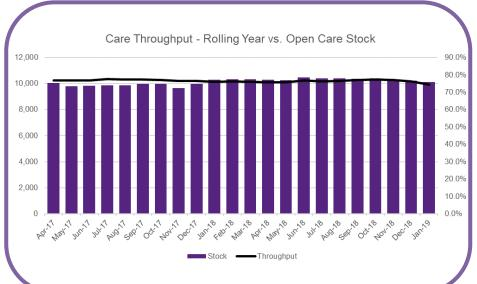


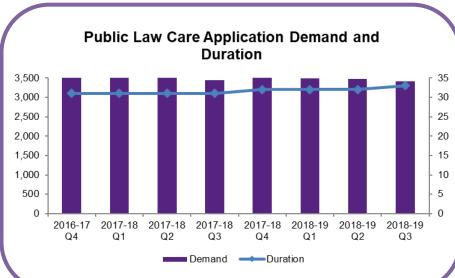
- Arrows indicate change in actual metric since last report. except Demand and Open Cases which indicate comparison to the same period in 2016/17.
- Duration relates to the most recent complete quarter (Q2 18/19) compared to the previous.
- Information on RAG rating can be found on final page.
- Additional Public Law information can be viewed in the attached Appendix 2..

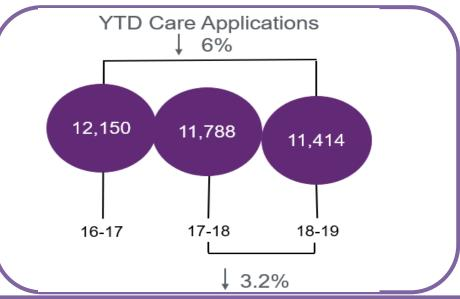
# Public Law (Care)



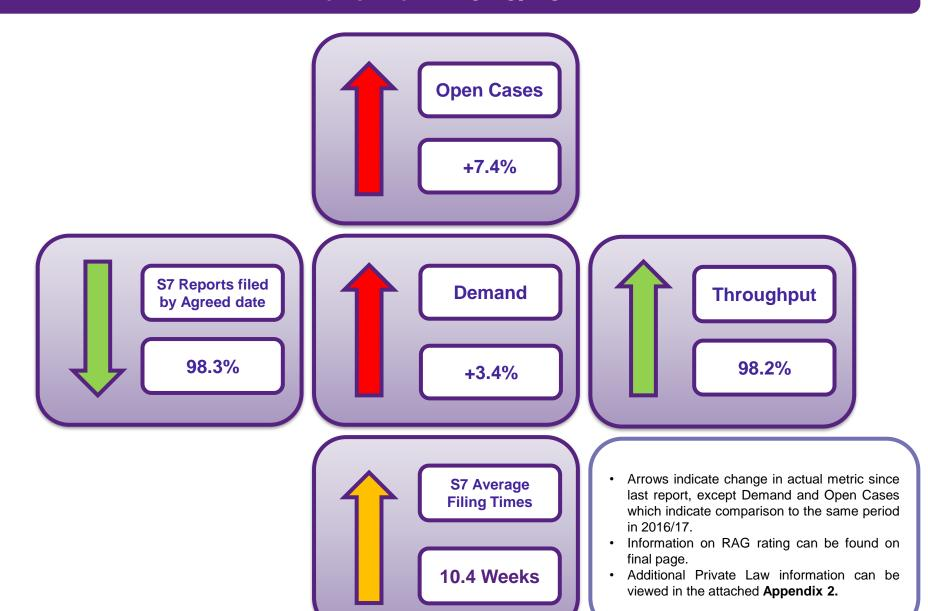






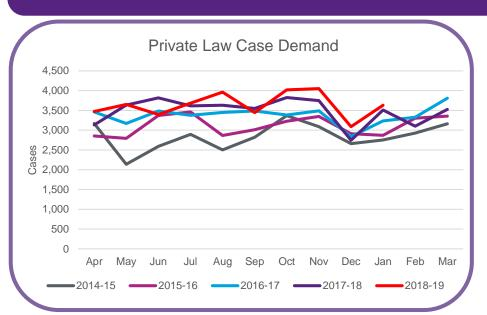


# Private Law 2018/19 YTD

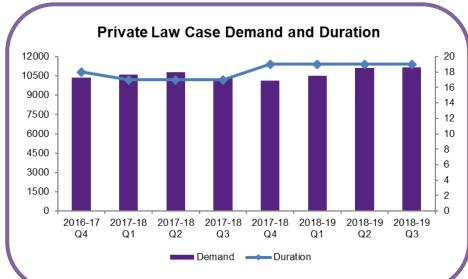


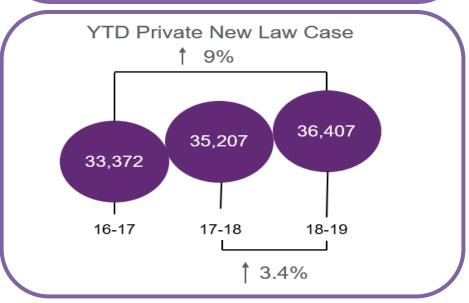
### **Private Law**



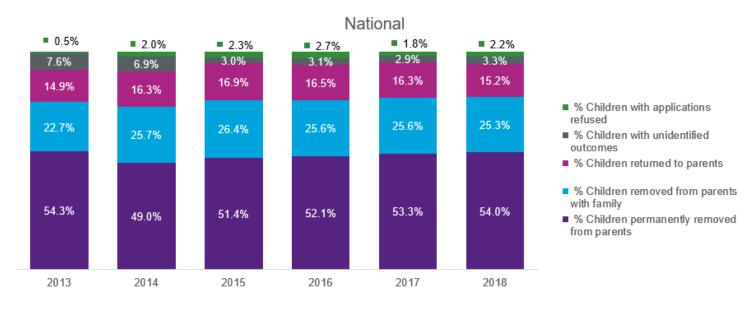




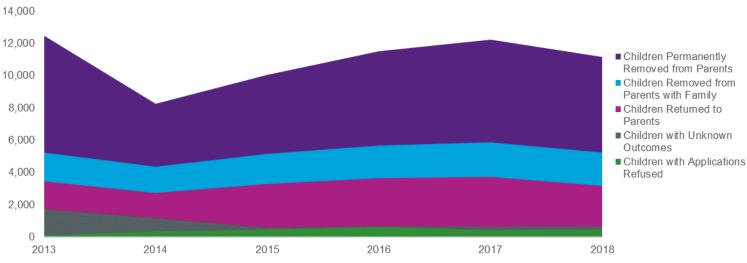




# Outcome Combinations on S31 Applications by Calendar Year (January 2013- December 2018)



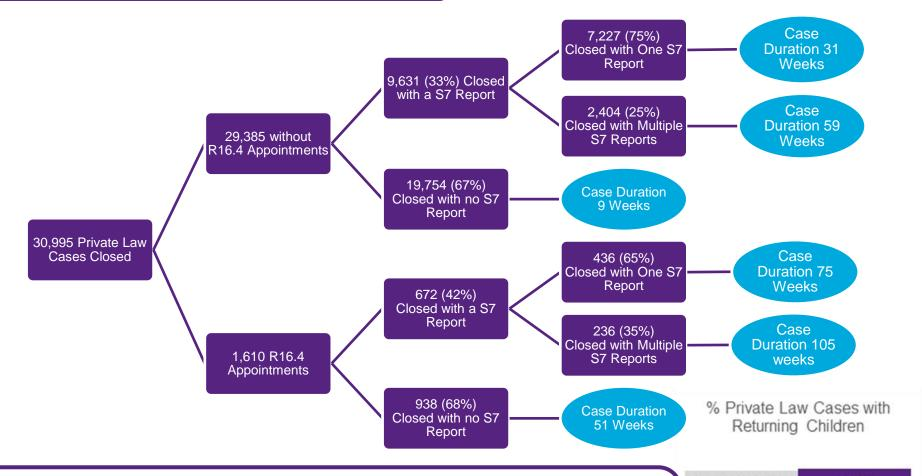
Children with Legal Outcomes per Calendar Year



Additional information on the grouping can be viewed in the attached Appendix 2.

# Private Law – Year to Date

#### Closed Cases (April 2018 to January 2019)



With relation to new Private Law cases year to date (April 2018 to January 2019) there has been:

- A **8.7**% <u>increase</u> in Section 7 reports demand (17,553 in the period compared to 16,146 for the same period in 2017-18);
- A **15.6**% <u>increase</u> in Rule 16.4 Appointments (2,122 in the period compared to 1,836 for the same period in 2017-18).

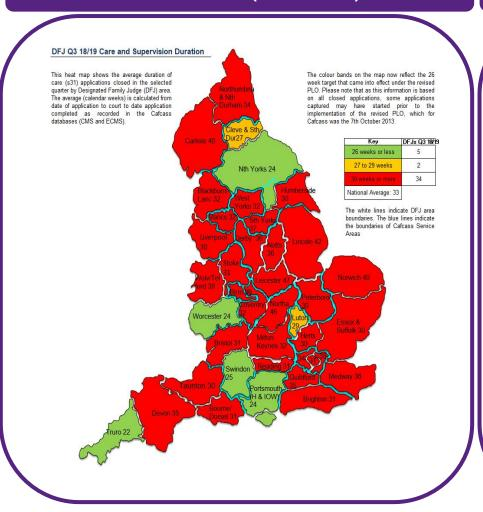
34.50%

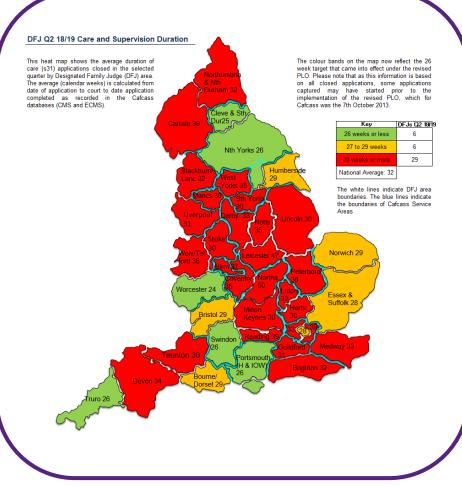
35.10%

# Public Law Care & Supervision Duration (s31) Heat Map (by DFJ Area)

#### **Latest Quarter (Q3 2018/19)**

#### **Previous Quarter (Q2 2018/19)**



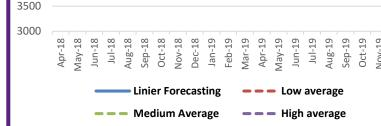


A full breakdown by DFJ can be accessed in the attached  ${\bf Appendix}~{\bf 3.}$ 

# **Demand Forecast**

#### **Demand Forecast**

# Total Demand Forecasting



Linear (High average)

- At the end of Q2 2018-19, MoJ forecasted for public law is for a 1.8% decrease and 5.4% increase for Private Law for 2018-19. Forecast for 2019-20 is for a 0.9% decrease for public law and a 5.9% increase for private law. These are reviewed and updated biannually.
- An overall forecast for total demand based on <u>historical Cafcass data</u> returns **an increase of 2.8%** (+4.8% for private law and +1.6% for public law) increase for 2018-19 and **an increase of 3.4%** (+4.7% for private law and +0.2% for public law) increase for 2019-20.

#### **Annex 1: Cafcass Office Map**



#### **Demand**

New public law applications and private law cases

Demand has reduced by more than 2% on the previous year

Demand levels are within 2% of last year's total.

Demand has increased in excess of 2% on last year.

#### **Throughput**

Cases or applications opened / cases or applications closed in rolling 12 month period (turnover)

Throughput (cases open/cases closed) exceed 95%

Throughput is below 95% but exceeds 90%

Throughput is lower than 90%

#### **Open Cases**

New public law care cases and private law cases

The stock of open cases has reduced by more than 2% on the previous year

The stock of open cases is within 2% of last year.

The stock of open cases has increased by more than 2% on last year.

#### **Duration**

The Cafcass duration of care and supervision applications

Cafcass duration is 26 weeks or below

Cafcass duration is 27 weeks or above and below 30 weeks

Cafcass duration is in excess of 30 weeks

#### **Allocation Time**

The time to allocate a children's guardian to a care case

The time to allocation is between 0 and 2.9 days

The time to allocation is between 3 and 4.9 days

The time to allocation is 5 days or above

#### S7 Reports filed by Agreed date

Proportion of section 7 reports filed by the agreed date with the court in the private law cases

S7 Reports filed to agreed filing times are between 97% and 100%

S7 Reports filed to agreed filing times are between 90% and 96%

S7 Reports filed to agreed filing times are below 90%

#### **S7 Average Filing Times**

The average duration (in weeks) to file a section 7 report in private law cases

S7 average filing times are below 10 weeks

S7 average filing times are between 10 and 12 weeks

S7 average filing times are above 12 weeks